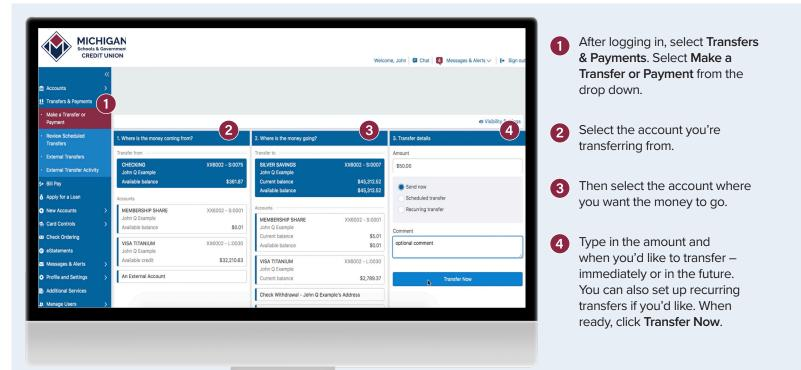
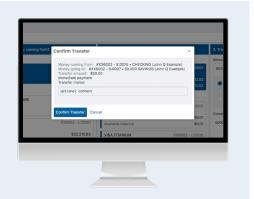
Using MSGCU's Online Banking

TRANSFERRING FUNDS BETWEEN ACCOUNTS

DESKTOP INSTRUCTIONS





Review the details, then select **Confirm Transfer** or **Cancel**.



You will see a brief message confirming that your transfer has been sent. You can make another transfer or go choose another action.

That's it!

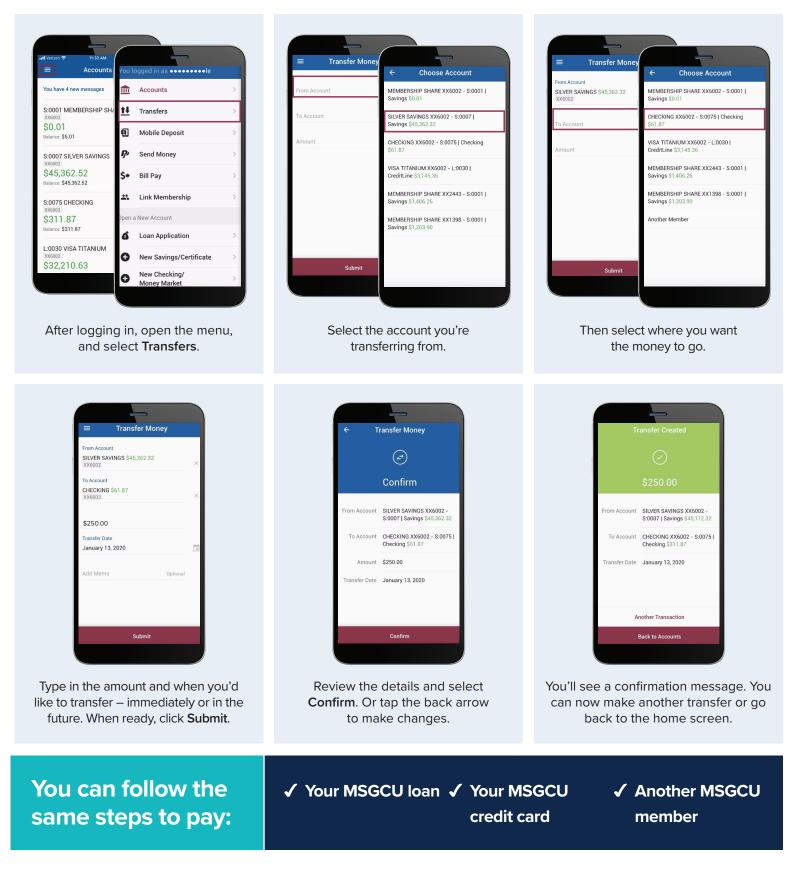
You can follow the same steps to pay:

- ✓ Your MSGCU loan
- ✓ Your MSGCU credit card
- ✓ Friends or family
- ✓ Another MSGCU member

View instructional videos and learn more at msgcu.org/onlinebanking.

TRANSFERRING FUNDS BETWEEN ACCOUNTS

MOBILE INSTRUCTIONS



View instructional videos and learn more at msgcu.org/onlinebanking.